# IPI CENTER

BY ROCKWELL

### Rockwell's Vision to Reality



It started with Rockwell Land's vision to create a selfsustaining mixed-used development now known as **Rockwell Center in Makati.** 

Here one will find residences with distinct designs in

#### its

well-appointed spaces, and completes the community with retail, office, and hotel offerings.

From its pioneering phases in the West and East Blocks, Rockwell Center in Makati then expanded its reach with the Proscenium community.







## **Rockwell's Provincial Expansion**

In its 28 years of creating metropolitan lifestyle havens, Rockwell has expanded its presence beyond Metro Manila. The developer now has properties in Laguna, Batangas, and Pampanga, and has likewise made its mark in the Visayas region.

#### ROCKWELL CARMELRAY



#### TERRENO SOUTH



ROCKWELL AT NEPO CENTER



#### ROCKWELL CENTER BACOLOD



NARA RESIDENCES



32 SANSON Lahug, Cebu City



ARUGA MACTAN Punta Engaño, Mactan Island



## **Rockwell Presence in Cebu**



Cebu was where Rockwell chose to make its Visayan debut, and it did so with **32 Sanson** and **Aruga Resort and Residences - Mactan.** 

Here, the developer introduces distinct living experiences through a **garden community** and a **residential resort project.** 

#### **Rockwell and IPI's Partnership**

For its third property in Cebu, the developer has partnered with International Pharmaceuticals, Inc. (IPI).

This joint venture envisions to bring another lifestyle concept through a new mixed-use neighborhood at the heart of Cebu.



# Expanding the vision with Proscenium at Rockwell



Designed by renowned Uruguayan architect Carlos Ott, Proscenium at Rockwell features five distinct residential towers— Kirov, Sakura, Lorraine, Lincoln, and The Proscenium Residences.

This enclave comes replete with a sprawling amenity deck, as well as dedicated office spaces and diverse retail offerings.

The developer has then also grown its presence in the country.



#### Location

IPI Center is conveniently accessible through Pope John Paul II Avenue, one of the main thoroughfares in the city.

It is also situated in between commercial and office districts, as well as places of leisure like the Cebu Country Club. Nearby are exclusive residential villages as well.

<b>32 Sanson</b> 1.8 KM <b>Business Park</b> 1.0 KM <b>IT Park</b> 500 M	
Country Club724 M	
Greenery	
Crossroads452 M	
Landers652 M	
Streetscape2.9 KM	
Maria Luisa3.0 KM	
Paradise Village1.3 KM	
Cebu Doctors Hospital2.5KM Chong Hua Hospital 2.8 KM	



# **IPI Center by Rockwell: Project Overview**







subject to change without prior notice

#### LINCOLN AT IPI CENTER

IPI Center's residential tower, Lincoln, takes inspiration from its namesake at the Proscenium at Rockwell in Makati City. It is set to stand 50 storeys tall amid 75% of open space, with an exclusive drop-off that ensures privacy and exclusivity.

Lincoln likewise offers a diverse mix of studio to 3-Bedroom units, ranging from 33 to 278 sqm.



**THOUGHTFUL AMENITIES** 

The property is a **centrally-located** 2.8-hectare **mixed-used community** with signature Rockwell offerings like residential, office, and retail components, and will have dedicated open spaces.






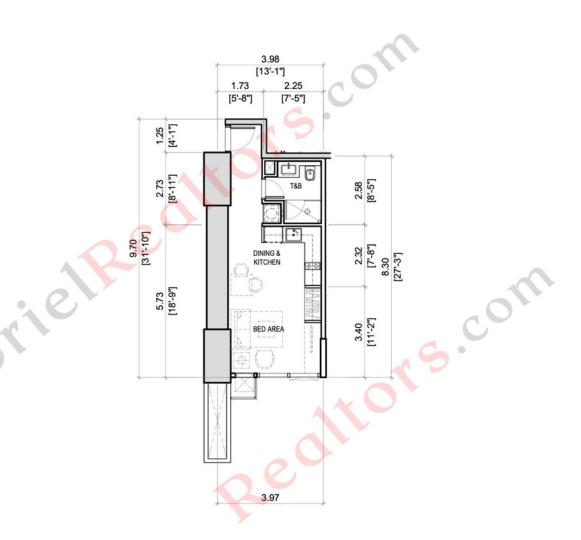


RETAIL

# Typical Unit Layout STUDIO

Living and Dining14 SQM Kitchen16 SQM Toilet and Bath5 SQM	
TOTAL34 SQM	

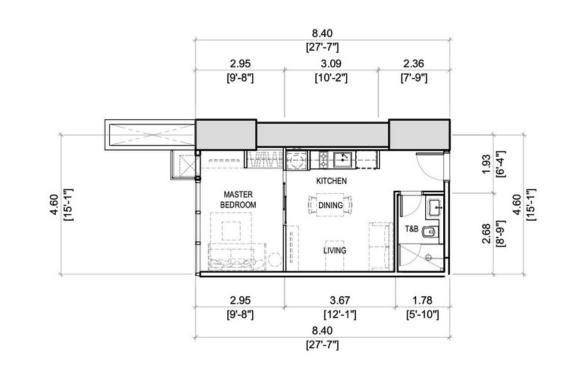




#### Typical Unit Layout 1 BEDROOM FLEXI

Living and Dining15 Kitchen6 Master Bedroom13 Toilet and Bath5 SC	SQM SQM
TOTAL39 SC	ЯМ



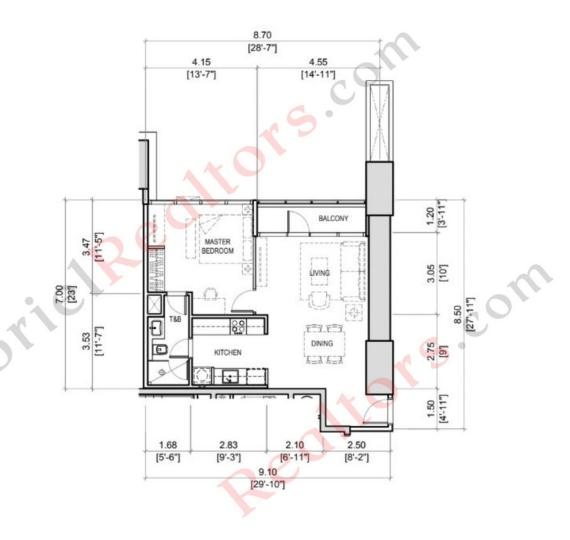


#### Typical Unit Layout 1 BEDROOM

Living and Dining	
Kitchen	8 SQM
Master Bedroom	16 SQM
Toilet and Bath	6 SQM
Balcony	6 SQM
TOTAL	65 SQM



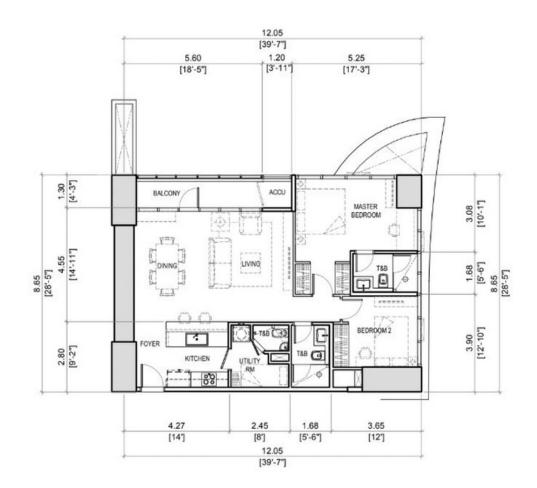




#### Typical Unit Layout 2 BEDROOM

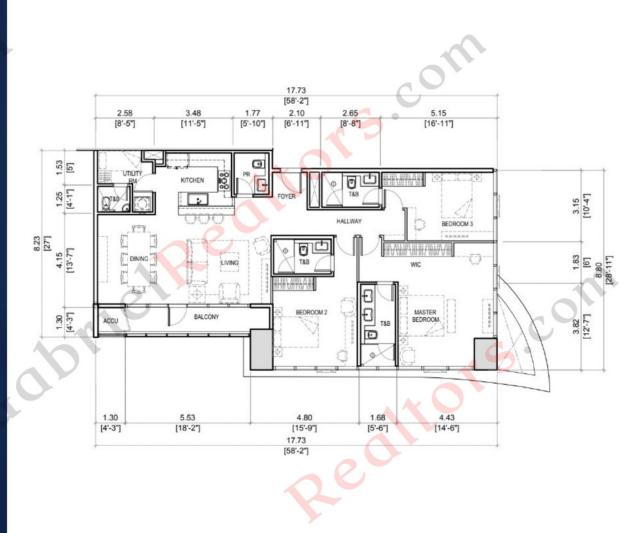
Utility Room4 SQM Utility Toilet and Bath2 SQM Aircon2 SQM Balcony7 SQM
--





#### Typical Unit Layout 3 BEDROOM





#### Typical Unit Layout 3 BEDROOM | GARDEN UNIT

Foyer9 SQM Living and Dining53 SQM Kitchen16 SQM Powder Room3 SQM
Master Bedroom24
SQM Walk-In Closet7
SQM MBR Toilet and
Bath10 SQM Bedroom
220 SQM BR2 Toilet
and Bath4 SQM Bedroom
319 SQM BR3 Toilet
and Bath4 SQM Utility
Room9 SQM Utility
Toilet and Bath2 SQM
Storage3 SQM
Aircon5 SQM
Covered Balcony14 SQM
TOTAL 202 SQM



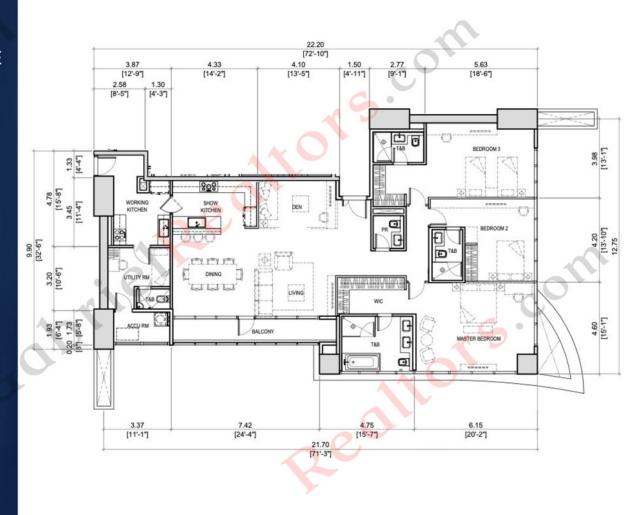


#### Typical Unit Layout 3 BEDROOM | SEMI PENTHOUSE

Living and Dining	5 SQM
Show Kitchen	
Working Kitchen	
Powder Room	
Den	
Master Bedroom	
MBR Toilet and Bath	13 SQM
Bedroom 2	18 SQM
BR2 Toilet and Bath	
Bedroom 3	
BR3 Toilet and Bath	
Utility Room	
Utility Toilet and Bath	
Aircon	
Covered Balcony	
TOTAL	224 SQM



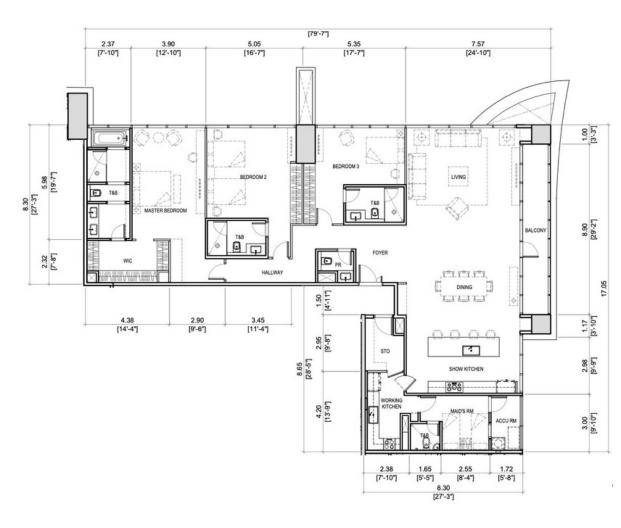




#### Typical Unit Layout 3 BEDROOM | PENTHOUSE

Foyer9SQMLiving and Dining.72SQMShow Kitchen.18SQMWorking Kitchen.11SQMStorage.6SQMPowder Room.4SQMHallway.12SQMMaster Bedroom.30SQMMBR Toilet and Bath.11SQM Bedroom 2.28SQM BR2 Toilet andBathBath.6SQM Bedroom3.21SQM BR3Toilet and Bath.6SQM UtilityRoomRoom.9SQM UtilityToilet and Bath.2SQMSQM
TOTAL 277 SQM







#### LIVING AND DINING AREA

Floor Wood-like Tiles

Wall Paint with Wood Baseboard

ALL BEDROOMS Floor Wood-like Tiles

Wall Paint with Wood Baseboard

Closets Veneer Laminated Closet with Clothes Rack

#### TOILET & BATH

Frameless Glass Enclosure

Floor 600X600 Homogeneous Tiles

Wall 600X600 Homogeneous Tiles (Shower Area) Paint on other areas with TIle Baseboard

Countertop Natural Stone

Others: Mirror

#### <u>KITCHEN</u>

Wall

Floor Wood-like Tiles

Paint

Cabinetry Upper Cab - Laminated Wood-like Lower Cab - High Gloss Laminate

Countertop Natural Stone

Others: Built-in Cooktop Induction Cookers Single Bowl Sink Rangehood

#### PLUMBING FIXTURES & FITTINGS

Kohler or approved equal under counter Lavatory
Kohler or approved equal mixer
Kohler or approved equal water closet



# **Building Features and Consultants**

#### **BUILDING FEATURES**

Seven high-speed elevators; 6 Passenger and 1 Service Automatic fire alarm, fire detection and sprinkler system 100% back-up power on all common areas and residential units Security system with electronic access control Closed-circuit TV (CCTV) monitoring Basement parking equipped with ventilation system Fiber-to-thehome (FTTH) provision Exclusive drop-off Pre-assigned parking spaces

#### CONSULTANTS

Architect:	Pimentel, Rodriguez, Simbulan and Partners (PRSP)
Landscape Architect:	In-house
Interior Design:	Erfe Associates & Partners
Structural Design:	Sy^2 & Associates, Inc.
Building Services Design:	Meinhardt Philippines, Inc.
Quantity Surveyor:	Arcadis Philippines, Inc.
Traffic Study:	SMDI Consultants, Inc.
Feng Shui:	Dr. Andy Tan





#### LINCOLN DROP-OFF



#### LINCOLN DROP-OFF













#### A REFRESHING EXPERIENCE TO REDEFINE CEBU RETAIL



# Gabriel **REALTY & BROKERAGE** Talk to Us WWW.GABRIELREALTORS.com

